
ILLINOIS MASTER PLUMBER

ILLINOIS ASSOCIATION OF PLUMBING. HEATING. COOLING. CONTRACTORS

Volume 101, No. 9

September 2015



PRESORTED
STANDARD
U.S. POSTAGE
Springfield, IL
Permit No. 137



"Best Products....Best Prices....Best Service"

Connor Co. has been family owned business since 1936, servicing and building relationships with companies in the Plumbing, HVAC, and Industrial PVF industries. Connor Co. has twenty-three locations that work together with vendors to provide the best products to our loyal customers. Our customers are the most valued asset to Connor Co. By staying committed to our motto "Best Products...Best Prices...Best Service" Connor Co. will continue to provide quality products and build customer relationships.





Navien

- Peoria, IL. 61615
 1209 W. Pioneer Parkway
 PH: 309-693-7229
- Macomb, IL 61455 433 N. Campbell PH: 309-833-2148
- **Kankakee, IL 60901** 1600 Grinnell Road PH: 815-933-6688
- Urbana, IL 61801 1900 N. Lincoln Ave. PH: 217-367-7601
- **Peru, IL 61354** 3 Terminal Road PH: 815-224-1205
- **Sugar Grove, IL 60554** 694 Heartland Dr. PH: 630-466-3284
- East Moline, IL 61244 4342 Kennedy Dr. PH: 309-796-2120

- **Springfield, IL 62703** 1400 South 9th St. PH: 217-544-9612
- Mattoon, IL 61938 1308 Lakeland Blvd. PH: 217-235-4328
- Bloomington, IL 413 E. Oakland Ave. PH: 309-828-000
- Galesburg, IL 61401 2315 Grand Ave. PH: 309-342-7000
- McHenry, IL 60051 3918 N. Richmond Road PH: 815-385-4404
- **Danville, IL 61832** 520 E. Fairchild PH: 217-446-1818
- Rockford, IL 61109 3537 Merchandise Dr. PH: 815-874-1515
- Terre Haute, IN 47802 2800 S. State Road 63 PH: 812-232-3333

- Quincy, IL 62301
 1328 Seminary Rd.
 PH: 217-228-7898
- Collinsville, IL 62234 #3 Business Center Court PH: 618-344-9200
- **Decatur, IL 62526** 3130 N. Grand Prix Dr. PH: 217-875-5626
- Marion, IL 62959 801 Skyline Dr. PH: 618-993-1031
- **Jacksonville, IL 62650** 630 Brooklyn Ave. PH: 217-243-3411
- **Freeport, IL 61032** 1028 Il Rte. 26 N. PH: 815-235-7789
- **St. Louis, MO 63146** 2374 Grissom Dr PH: 314-994-9799
- Comfort Supply Peoria, IL 61603 2800 NE Adams St. PH: 309-688-4407















ILLINOIS MASTER PLUMBER

ILLINOIS ASSOCIATION OF PLUMBING-HEATING-COOLING CONTRACTORS



Volume 101, No. 9

8 **2**

September 2015

Officers

President Erik Graybeal

Bloomington

President-Elect Steve Stimson

Deer Creek

Treasurer John Matthews Champaign

Secretary

Jeff Brown Bloomington

President Emeritus

Steve Jany Chester

Executive Director Beverly Potts

Associate Director Shelly Lott

The Illinois Master Plumber published monthly, is the official publication of the Illinois Plumbing-Heating-Cooling Contractors Association, only insofar as notices, bulletins, and reports are concerned.

Editorial and personalized news stories reflect the opinions of the writers, and not necessarily that of the Association. Neither the Association nor this magazine accepts responsibility for statements or claims made by advertisers for their products or services.

POSTMASTER: Please Forward Change of Address Notice on Form 3578 and Copies Returned Label Form 3579

> To: Illinois PHCC 821 South Grand Avenue West Springfield, Illinois 62704 Telephone (217) 522-7219 BEV @ ILPHCC.COM WWW.ILPHCC.COM

EDITORIAL AND EXECUTIVE OFFICES

821 South Grand Avenue West Springfield, Illinois 62704 Telephone: (217) 522-7219 FAX: (217) 522-4315 1(800) 795-PHCC

CONTENTS

President's Thoughts	. 4
Help Wanted	. 5
Directory Correction	. 5
Confined Spaces Rule in Effect October 3	. 6
Calendar of Events	. 6
Illinois Construction Companies Exposed Workers to Asbestos Hazards	. 7
What's Wrong With This Picture?	. 8
Legislative Update	. 9
Stupid Plumbing Tricks	10
Invest in your Future Entry Form	11
ToolBox Talks	14
HR Questions of the Month-FMLA Does Depression Qualify?	17
Connect 2015 PHCC National Convention	19
Plumbing Code Book Order Form	21
2015-2016 Continuing Education for Illinois Licensed Plumbers	22

ADVERTISERS

Champion
Connor Company
Federated Insurance
Franklin Electric
Hodes
H.R. Stewart
Inland Sales
Jim Murray
Metropolitan
SureSeal
Torvac
Zoeller
7



President's **THOUGHTS**

by Erik Graybeal Illinois PHCC President.

Hello from Central Illinois.

Where did the summer go? September is here and it will be gone before you know it. Fall is my favorite time of the year. Cooler temperatures and football!

Well, another month has passed with no state budget approved. I have been told that this could go on for a few more months, but hopefully not. As I said last month, we will not only have increased expenses remobilizing, but also checking that all of the work previously done is not damaged and still in the condition it was left in. I know we have some underground rough-ins with no concrete poured over it and wall rough-ins left with minimal weather protection of a roof and walls. We will definitely be checking & retesting all of our piping.

I would like to re-visit an article in the August issue of the Illinois Master Plumber. If you didn't get a chance to read the article by Mark Breslin last month, please do so. If you don't have that issue handy, you can read it online at www.ilphcc.com under the Illinois Master Plumber tab. I have not had the opportunity to see Mark speak, but I am fortunate enough to be invited to sit in on a lecture from him in October. This article on leadership lessons is something every business owner, superintendant, foreman and even the workers out in the field should read. We always need to be conscientious of how we are leading our employees. If we are not good leaders, how can we expect them to be the good employees we expect them to be? It all starts at

the top, and like the article states, there are a lot of pains along the way.

On August 22nd a meeting of the Illinois PHCC Board of Directors was held in O'Fallon, Illinois. The attendance was low and it was discussed about possibly cancelling the August meeting in the future. I'm guessing with it being the end of summer and school starting back up, everyone just has busy schedules. The next board meeting is November 14th in Normal. Please make every effort to attend. We can really use everyone's ideas and opinions on the Plumbing and HVAC industry issues that we encounter everyday.

I would like to give one final reminder for Connect 2015 in Hollywood, Florida on September 30-October 2. I hope to see you there. Please stop me and introduce yourself.

I hope you have a profitable month and remember to tell your employees they are doing a good job!

Have a great ending to your summer.

Until next month...

> Brik **Graybeal**



HELP WANTED

Northwest side of Chicago residential plumbing service company is looking to hire **service professionals**. Prior service experience is a must. Exceptional pay, benefits, and bonuses. Please email resume to jbaethke@baethkeplumbing.com.

The Village of Savoy, Illinois is taking applications for the position of the village **plumbing inspector**. Due to the upcoming retirement of the current plumbing inspector, this position will be filled as soon as possible to allow for training of the new inspector. For more details contact Dan Davies 217-202-5714.



DIRECTORY CORRECTION

The following information was inadvertently omitted from the Illinois PHCC Directory. Please add the following information to your Directory. We apologize for the omission.

PHCC Contractor Member:

John J. Cahill, Inc.

John J. Cahill

1515 Church St.

Evanston, IL 60201

Ph: 847-864-5225

Fax: 847-864-5358

www.cahillinc.com

johnj@cahillinc.com

RM SVC RES COM HVAC

IL PHCC Associate Members:

Connor Company Corporate Headquarters

Ryan Curry

2800 N.E. Adams St., P.O. Box 5007

Peoria, IL 61603

Ph: 309-688-1068

Fax: 309-688-4120

www.connorco.com

rcurry@connorco.com

Hodes Co.

Joe Hodes

2751 Gillham Rd.

Kansas City, MO 64108

Ph: 800-777-6500

Fax: 800-982-5934

joe@hodesco.com

J & M Sales

Randy Hubert

419 Purdy Lane

Clarendon Hills, IL 60514

Ph: 630-789-8836

Fax: 360-789-8854

j&msales@jmsales.net

randyhubert@jmsales.net



CONFINED SPACES RULE IN EFFECT OCTOBER 3

Prepare now to make sure you're in compliance with OSHA's full enforcement on October 3 of its new Confined Spaces in Construction standard. Originally scheduled to be enforced on August 3, OSHA delayed the standard in response to requests for additional time to train workers. The rule is intended to protect construction workers laboring in confined spaces (e.g., sewers, pits, crawl spaces, attics and boilers) against hazards that include exposure to toxic substances, electrocutions, explosions, and asphyxiation. Visit www.osha.gov/confinedspaces/faq.html to check out these frequently asked questions for more information.



H.R. STEWART, INC.

Heavy Sewer Cleaning & Televising

- Sewer Jetting up to 72 inches
- Steerable Mainline Televising 4 to 72 inch, lengths up to 850 feet
- · Push Camera 3 to 6 inch, lengths up to 500 feet
- Catch Basin Cleaning
- · Root Cutting & Destroying
- · Air & Mandrel Testing
- Hydro-Excavation
- · Municipal Work



H.R. Stewart, Inc. (847) 639-3331 WWW.HRSTEWART.COM

CALENDAR OF EVENTS

SEPTEMBER 18, 2015

Illinois PHCC CEU Class John A. Logan College Carterville, IL

SEPTEMBER 19, 2015

Illinois PHCC CEU Class Kaskaskia College Vandalia, IL

SEPTEMBER 28 – OCTOBER 2, 2015

PHCC National Convention Hollywood, FL

OCTOBER 16, 2015

Illinois PHCC CEU Class Hilton Garden Inn Springfield, IL

NOVEMBER 6, 2015

Illinois PHCC CEU Class Rend Lake Resort Whittington, IL

NOVEMBER 12, 2015

ERTC Backflow Symposium Doubletree Hotel Bloomington, IL

NOVEMBER 14, 2015

Illinois PHCC & Auxiliary Board Meetings Marriott Hotel & Conference Center Normal, IL

MARCH 17, 2016

Illinois PHCC Annual Meeting Hilton Suites Hotel Oakbrook Terrace, IL

MARCH 18, 2016

Illinois PHCC Expo & Educational Day Drury Lane Conference Center Oakbrook Terrace, IL

MARCH 19, 2016

Illinois PHCC & Auxiliary Board Meetings Hilton Suites Hotel Oakbrook Terrace, IL

Illinois Construction Companies Exposed Workers to Asbestos Hazards

Employees removing floor tiles, insulation and other materials from a former elementary school were exposed to deadly asbestos fibers even though their employers knew of the dangers. OSHA found that Joseph Kehrer, Kehrer Brothers Construction and a Kehrer-affiliated company, D7 Roofing, which employed some of the workers, violated numerous OSHA health standards related to the dangers of asbestos. Many of the workers came to the U.S. to work for Kehrer under the provisions of the H-2B visa program.

"Kehrer Brothers Construction brought non-English speaking workers to the U.S. and knowingly exposed

them to asbestos," said Dr. David Michaels, assistant secretary of labor for occupational safety and health. "This is outrageous, illegal behavior."

OSHA issued Kehrer Brothers and Joseph Kehrer \$1,792,000 in penalties for willfully exposing at least eight workers to asbestos and placed the company in its Severe Violator Enforcement Program. OSHA also cited D7 Roofing \$147,000 for not training the workers or informing them about the presence of asbestos-containing material and for failing to conduct inspections as required by law. For more information, visit www.osha.gov/newsrelease/reg5-20150811.html.






What's Wrong With This Picture?

Was there a violation of the Illinois Plumbing Code on last month's cover photo? **Section 890.1140 e)1)** states "All threaded valve outlets shall have backflow protection in accordance with Section 890.1130". While this may seem pretty obvious to a licensed plumber that this is a violation, we want to share the story of this situation.

A carnival had just moved into a small town for their annual festival. Various food/drink vendors and other attractions needed water to their trailers. A PHCC contractor member happened to be in the area and noticed this hydrant, and that the outlets had no protection. Recognizing the potential hazard to festival attendees and the community, the contractor contacted the IDPH plumbing inspector for that region. The inspector visited the site and had the situation rectified. Who knows what the hoses that were going to be connected to those outlets had been used for previously, and what type of equipment was going to be connected now?

Kudos to the contractor for not only noticing the potential hazard, but for taking the time to do something about it. In today's world it is so easy to just walk by and not get involved. We need to continually remember that our job is to "protect the health of the nation".

The winner of the August cover contest was Ray Bauer, Building/Plumbing Inspector in Elk Grove Village. Ray will receive an Illinois PHCC logo item for his entry. Is there a violation on this month's cover? Let us know your thoughts by emailing the Illinois PHCC at bev@ilphcc.com or faxing 217-522-4315.



LEGISLATIVE UPDATE

Following are bills from the Spring Session of the Illinois General Assembly that have been signed into law by Governor Rauner.

SB 679 (H. Steans) Amends the Mercury Thermostat Collection Act to provide that mercury ampoules are included in collection programs. Also requires that no person shall demolish a commercial building unless all mercury thermostats have been removed from the building and taken to a collection site. Signed by the Governor on July 23rd to become Public Act 99-0122.

HB 2635 (R. Sandack & E. Nekritz) Amends the Mechanics Lien Act to provide that an applicant may file a petition to substitute a bond for the property subject to a lien claim under the Act. Amended with changes that include the following: (1) makes changes to the definition of the term "eligible surety bond" and provides that an "eligible surety bond" shall be in an amount equal to 175% (instead of 150%) of the amount of the lien claim; (2) makes a change to the definition of the term "lien claim"; (3) adds a definition of the term "prevailing party"; (4) removes language permitting an applicant to file a petition to substitute a bond for property subject to a lien claim at any time prior to 5 months after the filing of a complaint or counterclaim by a mechanic lien claimant, and instead provides that an applicant may file a petition to substitute a bond for property subject to a lien claim; (5) adds provisions concerning the time within which a person may apply to become a party to a pending action to enforce a lien claim; (6) removes a provision concerning notice by certified mail; (7) removes a provision setting forth circumstances under which a principal or lien claimant under a surety bond may petition the court to have the

current owner or other party having an interest in the real estate who is not a principal or surety of the eligible surety bond dismissed from a pending proceeding to enforce a lien claim; (8) removes a provision concerning attorney fees covered by the surety bond; (9) adds provisions limiting attorney's fees. Signed by the Governor on July 29th to become PA 99-0178. Effective date of January 1, 2016.

HB 3497 (B. Currie & C. Sente) Amends the Illinois Procurement Code to provide that the CDB may (currently, shall) draw specifications to permit independent bidding by prime bidders in each of the 5 subdivisions of work. Provides that the CDB may draw specifications for a single prime bidder; and that a successful single prime bidder shall identify the name of the subcontractor and proposal costs for each of the 5 subdivisions of work, and that no identified subcontractor may be terminated without the written consent of the CDB. Amended to state that projects \$5 million and under will be multiple prime with the possibility that half of those projects could be single prime. Passed the House and Senate. Signed by the Governor on August 4th to become Public Act 99-0257.

SB 1487 (B. Cunningham) Creates a pilot program in counties with a population over 3,000,000 (Cook County) that permits documents to be recorded against a property in foreclosure by judicial order only. This was amended to exempt mechanics liens. Signed by the Governor on August 21st to become PA 99-0439.

Contact the Illinois PHCC office with questions/ comments on any legislation or regulatory activity.



Stupid Plumbing Tricks







From time to time we like to share with you some of the photos we receive in the Illinois PHCC office. It is amazing what homeowners and unlicensed people come up with.







PHCC Educational Foundation

Plumbing-Heating-Cooling Contractors-National Association

INVEST IN YOUR FUTURE



LET'S PULL TOGETHER

to provide the training and scholarship opportunities our profession needs!

Your tax-deductible gift is used to create powerful contractor education programs from the PHCC Educational Foundation and to fund scholarships for students from the PHCC National Auxiliary.

INSINKERATOR AND FERGUSON PROVIDE A ONE-THIRD MATCHING GIFT,

boosting the impact of your contribution even more.

EMERSON

THE FUTURE OF OUR INDUSTRY

IS IN YOUR HANDS!

in sink erator





#FERGUSON®

Please make checks made payable to the <u>PHCC Educational Foundation</u> & return to: **180 S. Washington St., Suite 100, Falls Church, VA 22046**. Call with questions (800) 533-7694.

Your gift is tax-deductible as allowed by law. More details at www.phccfoundation.org.

COMPLETE THIS FORM ONLINE AT: WWW.PHCCFOUNDATION.ORG/INVEST OR SCAN THIS QR CODE:



Name: Date:_____ Phone: Company: Address: City/State/Zip: This Gift is Made in Honor of in Memory of ______ My 2015 Annual Campaign Gift - Charge My: ☐ MC ☐ Visa ☐ Amex ☐ Check Enclosed Card #: ______ Exp. Date: _____ CID #: _____ Signature: _____ ONE TIME GIFT: **□** \$50 (Sustaining Donor) **□** \$100 (Century Club) □ \$1,000 (Foundation Fellow) ☐ Other: \$_____ **□** \$250 (Century Club) □ \$500 (Chairman's Circle) PLANNED GIVING OPTION - PUT YOUR GIVING ON AUTO PILOT!

You can make a change or discontinue this reoccurring gift at any time by calling the Foundation at (800) 533-7694.

Please Charge My Credit Card Every: ☐ Quarter ☐ Month For This Amount: \$



CHLORINE SAFETY

Another important ToolBox Talk brought to you by the Quality Service Contractors (QSC) – An Enhanced Service Group of PHCC, P.O. Box 6808, Falls Church, VA 22040.

Ph. 800-533-7694. Visit our website at: http://www.qsc-phcc.org.

Chlorine Safety

Exposure to concentrated amounts of chlorine can be toxic and cause irritation to the skin, eyes, nose and mucous membranes. Chlorine need not be a serious hazard if the people working with it are properly trained in its handling. The following are some guidelines for assuring the safe handling of chlorine.

- 1. Provide proper instruction and supervision to workers responsible for chlorine equipment.
- 2. Provide proper and approved self-contained breathing apparatus in areas where chlorine is stored or used
- 3. Keep all breathing apparatus stored outside the chlorine area.
- 4. Prepare escape plans from areas where there might be a chlorine emission. Remember to move uphill and upwind.
- 5. Never store combustible or flammable materials near chlorine containers.
- 6. Never apply heat directly to a chlorine container.
- 7. Never attempt to weld an "empty" chlorine pipe line without purging it with air first.
- 8. Install safety showers and eye wash stations near chlorine equipment.
- 9. If there is a leak, at least two persons should make the repairs.
- 10. Never spray water on leaking containers; it can make the leak worse.
- 11. When entering an equipment area, take shallow

- breaths until you are sure that there is not a chlorine gas leak.
- 12. Rely upon chlorination equipment for direct disposal of chlorine gas.
- 13. Secure chlorine containers with chains, chocks, or trunnions

Safety Rules for Chlorine Cylinders and Containers 100 and 150 Pound Cylinders

- 1. Never expose a cylinder to heat.
- 2. Never tamper with a fusible plug.
- 3. Always keep the hood in place, except when the cylinder is being used.
- 4. Never lift a cylinder by its hood.
- 5. Do not connect two or more cylinders discharging liquid valves of two or more containers to a common manifold.
- 6. Never drop or knock over a cylinder
- 7. Do not move filled containers with equipment rated under two-ton capacity.

Ton Containers

- 1. Never expose a container to excessive heat.
- 2. Never tamper with a fusible plug.
- 3. Do not move filled ton containers with equipment rated under two-ton capacity.
- 4. Do not connect liquid valves of two or more containers to a common manifold.
- 5. Store containers in separately marked areas

CONTINUED



protected from heat sources.

6. Do not use or store containers near air intakes or basements where fumes could spread to other areas.

Chlorine Data Sheet Description

Chlorine gas is greenish-yellow, non-flammable, and about 2.5 times heavier than air.

Hazards

Chlorine can be toxic and cause irritation to skin, eyes, nose, and mucous membranes. Liquid chlorine can cause severe irritation and blistering of skin.

Health Precautions

Use chlorine only in well ventilated areas. Eyewashes, showers, and oxygen should be available. Self-contained breathing apparatus or canister type respirators should also be accessible.

Personal Protective Clothing

When using chlorine, personal protective clothing should include:

- 1 full face shield or non-ventilated chemical goggles;
- 2. chemically resistant rubber gloves;
- 3. apron or jacket; and
- 4. long sleeves and trousers.
- 5. open shoes and sneakers should be prohibited when handling chlorine.

Heath Effect

Low concentrations: burning in the eyes, nose, and throat, redness in the face, sneezing and coughing.

High concentrations: tightness in throat and chest-pulmonary edema. 1000 Parts Per Million (PPM) is rapidly fatal.

First Aid Inhalation

- 1 Remove victim from contaminated area
- 2. Keep victim warm in a reclined position with head and shoulders elevated.
- 3. Give artificial respiration, if necessary.
- 4. Give oxygen as soon as possible.
- 5. Call emergency personnel or a physician immediately.

Skin Contact

- Shower victim, removing all contaminated clothing.
- Was affected area with soap and water.

Eve Contact

- Irrigate eyes with water for 15 minutes, holding eye lids wide apart.
- Call emergency personnel or a physician immediately.
- Irrigate for second 15-minute period if emergency personnel or physician is not immediately available.

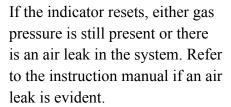
Instructions to hang near Chlorinator, Sulfonator or **Ammoniator Cylinders**

- Turn valve stem clockwise to close cylinder valve.
- Allow float in flow meter to drop to zero. Indicator on front of gas feeder should indicate no gas.

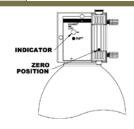
CONTINUED

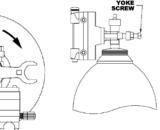


- Wait approximately one minute, float should remain at zero. If float flutters or does not drop to zero, valve may not be closed tightly. Make certain valve is closed before proceeding.
- Turn off ejector and make certain the gas supply indicator stays in the "No Gas" position by turning the "Reset" knob.

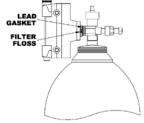


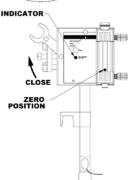
- Loosen gas feeder yoke screw. Remove gas feeder from valve.
- Replace gas cylinder
- Remove old lead gasket. Inspect and clean mating surfaces of gas feeder and valve. Install new unused lead gasket.
- Position gas feeder on new gas cylinder and tighten voke screw. Do not tighten excessively.
- Crack open gas cylinder valve and reclose quickly. Check for leaks. If leaks exist turn on ejector and repeat steps number (2), (3), and (4) and correct leaks.
- Leak test solutions: Chlorinator/ Sulfonator- Ammonia, Ammoniator-Bleach.
- Open gas cylinder valve approximately \(\frac{1}{4} \) turn only and leave cylinder wrench valve.
- Turn on ejector.





CLOSE

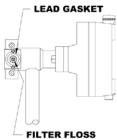






Instructions To Hang Near **Changing Ton Containers**

- Turn valve stem clockwise to close ton contain valve.
- Wait approximately one minute. Float should remain at zero. If float flutter or does not drop to zero, valve may not be closed tightly. Make certain valve is closed before proceeding.
- Turn off ejector and make certain the gas supply indicator stays in the "No Gas" position by turning the "Reset" knob. If the indicator resets, either gas pressure is still present or there is an air leak in the system. Refer to the instruction manual if an air leak is evident.
- Loosen gas feeder yoke screw. Remove gas feeder from valve.
- Replace ton container, make sure the full container is oriented with the valves in the vertical position, one valve above the other.
- Remove old lead gasket. Inspect and clean mating surfaces of gas feeder and valve. Install new unused lead gasket.
- Position gas feeder on new gas cylinder and tighten yoke screw. Do not tight3en excessively.
- Be sure heater is plugged in and operating.
- Allow float in flow meter to drop to zero. Indicator on front of gas feeder should show red indicating no gas. All liquid must be vaporized from the trap.



WHEN YOU NEED A SUMP PUMP OR WASTEWATER PUMP SOLUTION YOU NEED TO CALL THE EXPERTS





When you need a pump sized right for your application, Jim Murray Inc. is the company to call. Large selection and deep inventory for quick turnaround to save you downtime.

Don't know what you want? We'll help you with selection or design a custom system.

Sump, effluent, sewage, and grinder pumps for all sizes and all applications.

Visit our new website to view all we can offer you or contact us directly. We're here to help.

www.jimmurrayinc.com









1-800-234-5490 N116 W18455 Morse Drive Germantown, WI 53022



GREASE REMOVAL, PUMPING, JETTING



which can open even the most clogged lines. Using state-of-the-art equipment like this enables **TORWAC** to do the job right the first time and every time! Trust Torvac to eliminate the headaches that come along with cooking oil removal, grease trap pumping and water jetting of your sewer lines.

Our Vactor Truck is the most powerful vehicle in the industry.

SIGN UP NOW FOR SPECIAL PRICE SAVINGS ON OUR MAINTENANCE SERVICE TO PREVENT LINE BLOCKAGES!

- Cooking Oil Removal
- 7 Day/24 Hour Service
- Fastest Response Time
- We Guarantee Against Sewer Backups
- Serving All Major Markets Across the U.S. (88

For More Information **Call Our Service Team Today**



A Perfect Fit

Relationships take work. Sometimes things go smoothly, sometimes not so much. But a winning relationship—like the one between Federated and your association—is worth the effort. The result? A solid partnership built on a foundation of mutual respect. That partnership has one primary goal: helping you build the business you imagined.

Visit www.federatedinsurance.com to find a representative near you.



HR QUESTION 7 FEDERATED V Employment Practices Network powered by Enquiron:



FMLA – Does depression qualify?

Question: An employee has requested a leave due to depression. I advised her to seek medical advice and provided her with FMLA. Is depression usually considered a valid reason to be off work under the FMLA guidelines?

Response: It can be. The U.S. Department of Labor's Compliance Guide summarizes the definition of a serious health condition for FMLA purposes as follows:

"Serious health condition" means an illness, injury, impairment, or physical or mental condition that involves:

- any period of incapacity or treatment connected with inpatient care (i.e., an overnight stay) in a hospital, hospice, or residential medical care facility; or
- a period of incapacity requiring an absence of more than three calendar days from work, school, or other regular daily activities that also involves continuing treatment by (or under the supervision of) a health care provider; or
- any period of incapacity due to pregnancy, or for prenatal care; or
- any period of incapacity (or treatment therefore) due to a chronic serious health condition (e.g., asthma, diabetes, epilepsy, etc.); or
- a period of incapacity that is permanent or long-term due to a condition for which treatment may not be effective (e.g., Alzheimer's, stroke, terminal diseases, etc.); or,
- any absences to receive multiple treatments (including any period of recovery therefrom) by, or on referral by, a health care provider for a condition that likely would result in an incapacity of more than three consecutive days if left untreated (e.g., chemotherapy, physical therapy, dialysis, etc.)." See http://www.dol.gov/whd/regs/compliance/1421.htm.

Thus, depression may be a serious health condition under the FMLA if it meets one or more of the criteria listed above. We also wish to point out that whether or not depression qualifies as a serious health condition under the FMLA, it may qualify as a disability under the federal Americans with Disabilities Act (ADA), which may entitle the employee to time off as a reasonable accommodation. This is addressed specifically by the U.S. Equal Employment Opportunity Commission in its guidance on psychiatric conditions and the ADA which is available at http://www.eeoc.gov/policy/docs/psych.html and which we encourage you to review.

© 2014 Advisors Law Group, All Rights Reserved

To learn more about the Federated Employment Practices Network®, contact your local Federated Marketing Representative, or visit www.federatedinsurance.com.



The "HR Express Update" is provided by Enquiron", a company wholly independent from Federated insurance. Federated provides its clients access to this information through the Federated Employment Practices Network® with the understanding that neither Federated nor its employees provide legal or employment advice. As such, Federated does not warrant the accuracy, adequacy, or completeness of the information herein. This information may be subject to restrictions and regulations in your state. Consult with your independent professional advisors regarding your specific facts and circumstances.







Against breathtaking views of the Atlantic Ocean and the Intracoastal Waterway, set your sights on new regulations, products, services and business management strategies emerging in the p-h-c marketplace. This must-attend conference – the only national event for p-h-c contractors – will put powerful ideas within reach and expand your business boundaries.

Strategies.

Learn from the best people on how to maximize your resources to expand your own horizons. PHCC CONNECT 2015 **Keynoter Doc Hendley** did just that. Once a bartender in a small town in North Carolina, Hendley turned pouring wine and playing music into a way to help the 1.1 billion people worldwide who lack access to clean water. On Thursday morning, you'll quickly discover why this creator of the Wine to Water Foundation was named one of the Top 10 CNN Heroes.





Plus, tap into one of the best leadership minds in the country: **Carey Lohrenz**, the U.S. Navy's first female F-14 fighter pilot. At the Friday keynote presentation, she'll translate the lessons she learned in one of the most demanding, extreme environments imaginable – the cockpit at Mach 2 – to your business challenges, including market change, customer evolution and the importance of adaptability.

Solutions.

Dive into an exceptional line-up of **educational programs** designed to provide solid solutions that will help you rise to the top in a sea of competitors. Highlights include:

- **Educational sessions** on topics focusing on leadership, innovation, technology and operations.
- Contractor-led sessions with **face-to-face opportunities** to learn from your peers.
- Service and repair-focused seminars led by **Quality Service Contractors** Business Coach Beth Dobkin.
- Expanded Apprentice Contests, featuring both plumbing and in its third year HVAC!
- Our Popular Product & Technology Showcase, where you can talk with **experts from a variety of industry partners** about how the latest tools can better serve your needs ... and the needs of your customers!

For more information, visit www.phccweb.org/connect, or call 800-533-7694











Unique product solutions that save time and money.

One Choice. One Zurn.

Zurn provides lean construction and engineered solutions that will reduce material cost, site work and labor. Our goal is serving the customer through innovative products that create efficiencies in new construction and retrofit applications. Choose Zurn for a reliable, recognized manufacturer to supply your entire installation, from behind the wall rough-in, to finish trim product and fixture systems.







PLUMBING CODE BOOK

ORDER FORM

PLEASE FILL OUT FORM COMPLETELY.

WE WILL USE THIS INFORMATION TO PROVIDE Y	OU WITH UPDATES ELECTRONICALLY.				
Name:					
Company:					
Street Address:					
City/State/Zip:					
Email:					
Phone:					
Cost \$55.00/insert (includes tabs, Plumbing License Law, Plumbers Licensing Code, Plumbing Contractor Registration Code and Lawn Irrigation Contractor & Lawn Sprinkler Code)					
# of code book inserts X \$55.00	Total inserts \$				
# of binder(s) X \$5.95	Total binders \$				
Total amou	unt enclosed \$				
Mail form with payment to: Illinois PHCC 821 South Grand Avenue, West Springfield, IL 62704					
Make checks payable to the Illinois PHCC. There will be a \$40.00 service charge for any checks returned due to insufficient funds.					
(217) 522-7	219				



2015-2016 Continuing Education for Illinois Licensed Plumbers

Date/Time	Location	<u>Fee</u>				
□**September 18, 2015 – 1:00 pm-5:00 pm	John A. Logan College, Carterville, IL	\$50.00				
□**September 19, 2015 – 8:00 am-12:00 pm	Kaskaskia College, Vandalia, IL	\$50.00				
□**October 16, 2015 – 1:00 pm-5:00 pm	Hilton Garden Inn, Springfield, IL	\$50.00				
□**November 6, 2015 – 1:00 pm-5:00 pm	Rend Lake Resort, Whittington, IL	\$50.00				
□**January 8, 2016 – 1:00 pm-5:00 pm	*Heartland College, Bloomington/Normal, IL	\$50.00				
□**February 19, 2016 – 1:00 pm-5:00pm	*Heartland College, Bloomington/Normal, IL	\$50.00				
**March 18, 2016 - 9:00 am -1:00pm	Drury Lane, Oakbrook Terrace, IL	\$35.00				
No Walkins - No Exceptions. All Registrations for the March 18 class must be received before March 1, 2016						
**April 8, 2016 – 1:00 pm-5:00 pm	Rend Lake Resort, Whittington, IL	\$50.00				
□**April 22, 2016 - 1:00 pm-5:00 pm	*Heartland College, Bloomington/Normal, IL	\$75.00				
**State hours for Certified Plumbing Inspectors Please check the session you will be attending. TOTAL AMOUNT ENCLOSED \$						
Sponsored by the Illinois PHCC IDPH	t accompany application. Sponsor # 750-002					
4 Credit Hours To register, complete this form by checking the location you will attend, provide your complete address, make checks payable to Illinois PHCC and mail to Illinois PHCC ◆ 821 South Grand Avenue, West ◆ Springfield, Illinois 62704 Phone (217) 522-7219						
Name:	Name:License #_058					
Address:						
City/State:						
Phone: Fax:						
Email address:						

IMPORTANT:

You MUST bring your Plumbers License with you to the program. Please arrive no later than 30 minutes prior to complete the registration process. Directions are available on our website at www.ilphcc.com
Cancellation Policy: IL PHCC reserves the right to cancel a course due to insufficient enrollment. If we cancel a course, you will be notified and your pre-registration will be refunded to you or you may transfer to another location.
There is no refund for any registration not cancelled (10) working days prior to the class. There will be a \$50.00 service charge for any checks returned due to insufficient funds.

In compliance with the Americans with Disabilities Act of 1990, the Illinois PHCC Association will make all reasonable efforts to accommodate persons with disabilities at its meetings. Please call 217-522-7219 with any special requests.



Until now, adding water-saving electronic faucets to any building was a hassle. Electronic faucets are a challenge to install. What's more, performance is inconsistent, maintenance is demanding, the price is too high and, let's be honest, the design leaves something to be desired.

With EQ, everything is different. They're easy to install, easy to operate, easy to maintain, and easy on your budget. They're also easy on the eyes with a choice of polished chrome or brushed nickel finishes in three versatile styles.

EQ makes it easier than ever to bring style and water savings to restrooms in offices, retail, sports facilities, and other commercial buildings. Want to learn more? Visit **eqfaucets.com** for more information. It doesn't get easier than that.



Download a white paper on the rising cost of water



Proudly represented by:

Inland Sales Group, INC

Peoria: 309.693.7950 Willowbrook: 630.850.7750

WWW.INLANDSALESGROUP.COM



CALL US TODAY!

North IL - Chicago Herkowski Stickler 630-458-8816 Central - South IL Fassett Sales 309-663-8451

STOP floor drain odors before they start with waterless trap protection.

✓ New Construction ✓ Repair & Retrofit

100% SAFE & EFFECTIVE! TRAP PRIMER REPLACEMENT

SureSeal eliminates the need for expensive and failure prone trap primers, yet blocks the emission of noxious sewer gases from backing-up into living or work areas. SureSeal is cost effective, simple to install, and easy to maintain; eliminating complex, time consuming, and expensive repairs when trap primers fail.



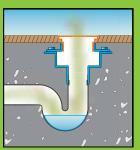
Available in 4 sizes: 2", 3", 3.5" & 4"

- Stops floor drain odors
- Resistant to lime scale and microbiological growth
- Effective alternative to trap primer replacement
- Fast & simple to Install
- No special tools or silicon needed
- Prevents insects from escaping the drain

- No Effective Flow Restriction
- Suitable for both new & retrofit applications
- Eliminate Callbacks
- 10 year Limited Warranty



Before SureSeal



After SureSeal



Strainer

Floor

Drain Outlet

Water flow easily opens seal

Ideal for use in the following applications:

- Washroom Drains
- Shower Drains
- Basement Drains
- HVAC & Maintenance Areas
- Outdoor Drains
- Condensation Drains













